

Get a Quote

Overview

AIR-AP1852I-N-K9 is one of the Cisco Aironet 1850 Series Access Points. Cisco 1850 AP series is ideal for small and medium-sized networks. This series supports enterprise-class 4x4 MIMO, four-spatial-stream access points that support the IEEE's new 802.11ac Wave 2 specification. The 1850 Series extends support to a new generation of Wi-Fi clients, such as smartphones, tablets, and high-performance laptops that have integrated 802.11ac Wave 2 support. The model AIR-AP1852I-N-K9 provides N Regulatory Domain and internal antennas.

Quick Specification

Table 1 shows the quick specs of AIR-AP1852I-N-K9.

Part Number	AIR-AP1852I-N-K9	
Description	802.11ac Wave 2 Access Point, 4x4:4, Internal-Ant, N Regulatory Domain.	
	• 4x4 MIMO with four spatial streams, single-user MIMO	
	• 4x4 MIMO with three spatial streams, multiuser MIMO	
	• MRC	
Features	• 802.11ac beamforming (transmit beamforming)	
reatures	• 20-, 40-, and 80-MHz channels	
	• PHY data rates up to 1.7 Gbps (80 MHz in 5 GHz)	
	• Packet aggregation: A-MPDU (Tx/Rx), A-MSDU (Tx/Rx)	
	- 802.11 DFS	
	N (N regulatory domain):	
Regulatory Domain	-2.412 to 2.462 GHz; 3 channels	
Regulatory Domain	-5.180 to 5.320 GHz; 8 channels	
	-5.745 to 5.825 GHz; 5 channels	
Antenna	Internal Antenna	
	- 1 x 10/100/1000BASE-T autosensing (RJ-45), Power over Ethernet (PoE)	
Interfaces	- 1 x 10/100/1000BASE-T autosensing (RJ-45), AUX (used for Link Aggregation)	
	- Management console port (RJ-45)	
	- USB 2.0 (enabled via future software)	
Dimensions (W x L x H)	8.3 x 8.3 x 2 in. (210.8 x 210.8 x 50.8 mm)	
Weight	3.12 lb (1.41 kg)	



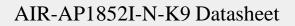




Figure 1 shows the appearance of the AIR-AP1852I-N-K9.



Product Details

Figure 2 shows the AIR-AP1852I LED Indicator Position.



Note: (1) LED indicator position

Table 2 shows the AP LED indicators' descriptions.

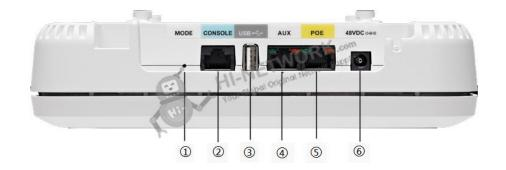
Message Type	LED State	Message Meaning
Association status	Chirping Green	Normal operating condition, but no wireless client associated
	Green	Normal operating condition, at least one wireless client association
Boot loader status	Green	Executing boot loader
Boot loader error	Red	Boot loader signing verification failure





Access point regulatory domain priming status	Blinking Amber	AP priming to a new regulatory domain by Neighbor Discovery Protocol (NDP), in progress	
	Cycling Red, Green and off	AP waiting to be primed	
	Chirping Red	AP primed to a wrong regulatory domain	
Operating status	Blinking amber	Software upgrade in progress	
	Cycling through green, red,	Discovery/join process in progress	
	and amber		
	Rapidly cycling through red,	Access point location command invoked from controller web interface.	
	green, amber, and off.		
Access point operating	Cycling through red, green,	General warning; insufficient inline power	
system errors	amber, and off	General warning, insurricient innine power	

Figure 3 shows AIR-AP1852I Ports and Connections.



Note:

(1)	Mode button	(4)	AUX (Auxiliary) port.
(2)	RJ-45 console port	(5)	PoE-In port (Ethernet Uplink port)
(3)	USB 2.0 port	(6)	48 V DC input power port

AUX (Auxiliary) port appears in the wireless controller user interface as GigabitEthernet1. This port, along with the PoE-In port, is used for Link Aggregation. This port is disabled when using 802.3af (15.4W) power.

Compare to Similar Items

Table 3 shows the comparison between two AP.

Part Number	AIR-AP1852I-N-K9	AIR-AP1852I-N-K9C
Description	802.11ac Wave 2 Access Point, 4x4:4	802.11ac Wave 2 Access Point, 4x4:4 ★ Model number ending in C is, by default, factory-shipped
Antenna	Internal Antennas	with a Cisco Mobility Express software image. Internal Antennas
Regulatory Domain	N (N regulatory domain): - 2.412 to 2.462 GHz; 3 channels	N (N regulatory domain): - 2.412 to 2.462 GHz; 3 channels
	 - 5.180 to 5.320 GHz; 8 channels - 5.745 to 5.825 GHz; 5 channels 	- 5.180 to 5.320 GHz; 8 channels - 5.745 to 5.825 GHz; 5 channels





Get More Information

Do you have any question about the AIR-AP1852I-N-K9?

Contact us now via info@hi-network.com.

Specification

	AIR-AP1852I-N-K9 Specification
Software	Cisco Unified Wireless Network Software Release with AireOS wireless controllers:
	8.1 MR1 or later for the Cisco Aironet 1850 Series Access Points
Deployment modes	Centralized local, Standalone, Sniffer, Cisco FlexConnect, Monitor, OfficeExtend, Mesh
	Cisco 2500 Series Wireless Controllers, Cisco Wireless Controller Module for ISR G2, Cisco Wireless Services Mode
	2 (WiSM2) for Catalyst 6500 Series Switches, Cisco 5500 Series Wireless Controllers, Cisco Flex 7500 Series Wireles
Supported wireless LAN controllers	Controllers, Cisco 8500 Series Wireless Controllers, Cisco 5760 Series Wireless Controllers, Cisco Catalyst 3650/385
	Series switch with integrated controller
	Cisco Mobility Express
	4x4 MIMO with four spatial streams Maximal ratio combining (MRC)
802.11n version 2.0 (and related)	20- and 40-MHz channels
capabilities	PHY data rates up to 600 Mbps (40 MHz with 5 GHz) Packet aggregation: A-MPDU (Tx/Rx), A-MSDU (Tx/Rx)
	802.11 dynamic frequency selection (DFS) Cyclic shift diversity (CSD) support
	4x4 MIMO with four spatial streams, single-user MIMO 4x4 MIMO with three spatial streams, multiuser MIMO MR
802.11ac	802.11 ac beamforming (transmit beamforming) 20-, 40-, and 80-MHz channels
	PHY data rates up to 1.7 Gbps (80 MHz in 5 GHz) Packet aggregation: A-MPDU (Tx/Rx), A-MSDU (Tx/Rx)
Wave 1 and 2 capabilities	802.11 DFS CSD support
	Rogue device detection
Integrated antenna	$2.4~\mathrm{GHz},$ gain 3 dBi, internal omni, horizontal beamwidth 360°
Integrated antenna	5 GHz, gain 5 dBi, internal omni, horizontal beamwidth 360°
	Certified for use with antenna gains up to 6 dBi (2.4 GHz and 5 GHz)
External antenna (sold separately)	Cisco offers the industry's broadest selection of antennas, delivering optimal coverage for a variety of deployment
	scenarios
	1 x 10/100/1000BASE-T autosensing (RJ-45), Power over Ethernet (PoE)
Interfaces	1 x 10/100/1000BASE-T autosensing (RJ-45), AUX (used for Link Aggregation) Management console port (RJ-45)
	USB 2.0 (enabled via future software)
Indicators	Status LED indicates boot loader status, association status, operating status, boot loader warnings, boot loader errors
Dimensions (W x L x H)	Access point (without mounting bracket): 8.3 x 8.3 x 2 in. (210.8 x 210.8 x 50.8 mm)
Weight	3.12 lb (1.41 kg)
	Cisco Aironet 1850i
Environmental	Nonoperating (storage) temperature: -22° to 158°F (-30° to 70°C)
	Nonoperating (storage) altitude test: 25°C, 15,000 ft.
	Operating temperature: 32° to 104° F (0° to 40° C)
	Operating humidity: 10% to 90% (noncondensing)




HI-NETWORK.com

our Global Original Network Supplier



	Operating altitude test: 40°C, 9843 ft.
System memory	1 GB DRAM
	256 MB flash
Input power requirements	AP1850: 44 to 57 VDC
	Power supply and power injector: 100 to 240 VAC; 50 to 60 Hz
Power draw	20.9W
	Note: When deployed using a Power over Ethernet (PoE) specification, the power drawn from the power sourcing
	equipment will be higher by some amount, depending on the length of the interconnecting cable.
	802.3at
	Enhanced PoE
Powering options	Cisco power injector, AIR-PWRINJ4= Cisco local power supply, AIR-PWR-C=
	Cisco power injector, AIR-PWRINJ5= (Note:this injector supports 802.3af only) 802.3af
	Note: If 802.3af PoE is the source of power, (1) the 1852e 2.4-GHz radio will shift to 2x3 from 3x4, (2) The USB port
	and AUX Ethernet port are disabled on both the 1852i and 1852e.
Warranty	Limited lifetime hardware warranty

Want to Buy



Contact HI-NETWORK.COM For Global Fast Shipping

HongKong Office Tel: +00852-66181601	
HangZhou Office Tel: +0086-571-86729517	
Email: info@hi-network.com	
Skype: echo.hinetwork	

WhatsApp Business: +8618057156223

